SAVINGS		SUMM	AKY W	ORKSHEEI	<u>EXPENSES</u>
Prepared for: CLIENT NAME(S)				_	THE
TOTAL ANNUAL INCOME			\$	169,000.00	PARR McKNIGHT
	TRADITIONAL INCOME \$	169,000.00			EALTH MANAGEMENT GROUP
	RETIREMENT INCOME \$	-			CLARITY, CONFIDENCE, STRUCTURE.
TOTAL ANNUAL TAXES			\$	36,900.00	CLARITI. CONFIDENCE. STRUCTURE.
	CLIENT 1/JOINT TAXES \$	26,400.00			
	CLIENT 2 TAXES \$	10,500.00			
TOTAL ANNUAL SAVINGS			\$	25,200.00	
	CLIENT 1/JOINT SAVINGS \$	20,400.00			
	CLIENT 2 SAVINGS \$	4,800.00			
TOTAL ANNUAL LIVING EXPE	ENSES		\$	114,980.00	
	HOME \$	24,300.00			
	BILLS & UTILITIES \$	6,800.00			
	AUTO & TRANSPORT \$	12,000.00		SUMMARIZED FREE CAS FLOW	\$320.00
	INSURANCE \$	4,200.00		_ TEOW	
	KIDS \$	26,000.00			
	PETS \$	3,000.00			

## **Expense Summary**

FOOD & DINING \$

ENTERTAINMENT \$

HEALTH & FITNESS \$

PERSONAL CARE \$

TRAVEL & VACATION \$

**GIFTS & CHARITY** 

LOANS & DEBT \$

SHOPPING \$

13,200.00

3.880.00

3,600.00

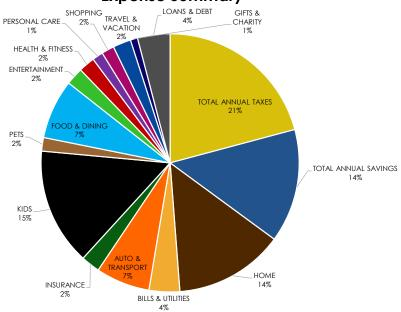
2,400.00

2,800.00

4.000.00

1,600.00

7,200.00



INCOME, TAXES &
SAVINGS

EXPENSES

This report is not the official record of your account. However, it has been prepared to assist you with your investment planning and is for informational purposes only. Your Wells Fargo Advisors Financial Network Client Statement is the official record of your account. Therefore, if there are any discrepancies between this report and your Client Statement, you should rely on the Client Statement and call Regional Supervisor Mark E. Smith at 314-242-3825 with any questions. Cost data and acquisition dates provided by you are not verified by Wells Fargo Advisors Financial Network. Transactions requiring tax consideration should be reviewed carefully with your accountant or tax advisor. Indicated, market prices/values are the most recent closing prices available at the time of this report, and are subject to change. Prices may not reflect the value at which securities could be sold. Past performance does not guarantee future results.

## **INCOME, TAXES & SAVINGS WORKSHEET**

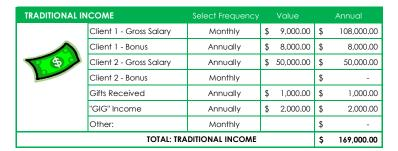
SUMMARY

Prepared for:

CLIENT NAME(S)

TOTAL ANNUAL INCOME \$ 169,000.00







TOTAL ANNUAL TAXES	\$	36,900.00
--------------------	----	-----------

CLIENT 1/JOIN	TAXES				
	Federal Tax	Monthly	\$	1,100.00	\$ 13,200.00
TAX	State Tax	Monthly	\$	500.00	\$ 6,000.00
	Local Tax	Monthly			\$ -
	FICA Tax	Monthly	\$	600.00	\$ 7,200.00
	Other:	Annually			\$ -
TOTAL: CLIENT 1/JOINT TAXES				\$ 26,400.00	

CLIENT 2 TAXES					Annual
	Federal Tax	Annually	\$	5,000.00	\$ 5,000.00
TAX	State Tax	Annually	\$	2,500.00	\$ 2,500.00
	Local Tax	Monthly			\$ -
	FICA Tax	Annually	\$	3,000.00	\$ 3,000.00
	Other	Annually			\$ -
TOTAL: CLIENT 2 TAXES					\$ 10,500.00

TOTAL ANNUAL SAVINGS	\$	25,200.00
----------------------	----	-----------

CLIENT 1/JOINT	SAVINGS	Select Frequency		Value	Annual
	Ret. Plan Contr.	Monthly	\$	500.00	\$ 6,000.00
	Ret. Plan Contr Match	Monthly	\$	500.00	\$ 6,000.00
(S)	Addtl. IRA/Roth Savings	Monthly			\$ -
	Taxable Savings	Monthly	\$	400.00	\$ 4,800.00
	GOAL 1 Savings	Monthly	\$	200.00	\$ 2,400.00
	GOAL 2 Savings	Monthly	\$	100.00	\$ 1,200.00
	Other:	Monthly			\$ -
TOTAL: CLIENT 1/JOINT SAVINGS					\$ 20,400.00

CLIENT 2 SAVINGS		Select Frequency		Value	Annual
	Ret. Plan Contr.	Monthly	\$	200.00	\$ 2,400.00
A	Ret. Plan Contr Match	Monthly	\$	200.00	\$ 2,400.00
vo.	Addtl. IRA/Roth Savings	Monthly			\$ -
	Taxable Savings	Monthly			\$ -
	GOAL 1 Savings	Annually			\$ -
	GOAL 2 Savings	Monthly			\$ -
	Other:	Monthly			\$ -
TOTAL: CLIENT 2 SAVINGS					\$ 4,800.00

EXPENSES SUMMARY

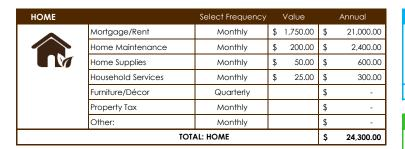
Prepared for:

CLIENT NAME(S)

TOTAL ANNUAL LIVING EXPENSES \$ 114,980.00



CLARITY. CONFIDENCE. STRUCTURE.



BILLS & UTILITIES		Select Frequency		Value	Annual
	Gas & Electric	Monthly	\$	200.00	\$ 2,400.00
	Garbage & Recycling	Quarterly	\$	70.00	\$ 280.00
	Internet, Cable & Phone	Monthly	\$	85.00	\$ 1,020.00
	Mobile Phones	Monthly	\$	100.00	\$ 1,200.00
	Sewer	Monthly			\$ -
	Water	Quarterly	\$	100.00	\$ 400.00
	Professional Fees	Annually	\$	1,500.00	\$ 1,500.00
	Other:	Monthly			\$ -
TOTAL: BILLS & UTILITIES					\$ 6,800.00

AUTO & TRAN	SPORT	Select Frequency		Value	Annual
	Auto Registration	Annually			\$ -
	Auto Service	Semiannual	\$	600.00	\$ 1,200.00
-88-	Gas & Fuel	Monthly	\$	300.00	\$ 3,600.00
	Public Transport	Monthly			\$ -
	Auto Payment	Monthly	\$	500.00	\$ 6,000.00
	Taxi/Uber/Lyft	Monthly	\$	100.00	\$ 1,200.00
	Other:	Monthly			\$ -
TOTAL: AUTO & TRANSPORT					\$ 12,000.00

INSURANCE		Select Frequency		Value		Annual
	Auto Insurance	Semiannual	\$	600.00	\$	1,200.00
	Disability Insurance	Monthly	\$	100.00	\$	1,200.00
	Health Insurance	Semiannual		•	\$	-
	Homeowners Insurance	Monthly			\$	-
	Life Insurance	Monthly	\$	150.00	\$	1,800.00
	LTC Insurance	Monthly			\$	-
	Umbrella Insurance	Monthly			\$	-
TOTAL: INSURANCE						4,200.00

KIDS		Select Frequency	Value	Annual
	Childcare	Monthly	\$ 2,000.00	\$ 24,000.00
	Kids' Clothing	Quarterly	\$ 500.00	\$ 2,000.00
πΛ	Toys	Monthly		\$ -
	Sports & Clubs	Monthly		\$ -
	Other:	Monthly		\$ -
	TO	TAL: KIDS		\$ 26,000.00

PETS		Select Frequency		Value		Annual
4	Pet Food	Monthly	\$	100.00	\$	1,200.00
2	Pet Grooming/Daycare	Quarterly	\$	300.00	\$	1,200.00
	Pet Supplies	Quarterly	\$	50.00	\$	200.00
	Veterinary	Semiannual	\$	200.00	\$	400.00
	TOTAL: PETS					3,000.00

FOOD & DINING		Select Frequency		Value	Annual
	Groceries	Monthly	\$	400.00	\$ 4,800.00
	Restaurants	Monthly	\$	300.00	\$ 3,600.00
	Fast Food/Coffee Shops	Monthly	\$	100.00	\$ 1,200.00
	Alcohol & Bars	Monthly	\$	300.00	\$ 3,600.00
TOTAL: FOOD & DINING					\$ 13,200.00

ENTERTAINMENT		Select Frequency			Annual
	Concerts, Shows & Events	Quarterly	\$	500.00	\$ 2,000.00
HIGNER	Subscriptions (Netflix, etc)	Monthly	\$	40.00	\$ 480.00
	Clubs/Organizations	Quarterly	\$	250.00	\$ 1,000.00
	Movies & Activities	Quarterly	\$	100.00	\$ 400.00
TOTAL: ENTERTAINMENT					\$ 3,880.00

HEALTH & FITNESS		Select Frequency		Value	Annual
<b>M</b>	Gym/Health Club	Monthly	\$	100.00	\$ 1,200.00
	Medical-Doctor	Annual	\$	400.00	\$ 400.00
	Medical-Dentist	Annually	\$	400.00	\$ 400.00
	Medical-Pharmacy	Quarterly	\$	400.00	\$ 1,600.00
	Other:	Monthly			\$ -
TOTAL: HEALTH & FITNESS					\$ 3,600.00

PERSONAL CA	PERSONAL CARE			Value	Annual
	Toiletries/Cosmetics	Monthly	\$	100.00	\$ 1,200.00
	Hair & Nails	Monthly	\$	100.00	\$ 1,200.00
	Spa & Massage	Monthly			\$ -
TOTAL: PERSONAL CARE					\$ 2,400.00

SHOPPING		Select Frequency		Value	Annual
	Books	Monthly	\$	50.00	\$ 600.00
	Clothing	Monthly	\$	100.00	\$ 1,200.00
	Electronics/Software	Semiannual	\$	400.00	\$ 800.00
	Sports & Hobbies	Annually	\$	200.00	\$ 200.00
	Misc. Merchandise	Monthly			\$ -
TOTAL: SHOPPING				\$ 2,800.00	
	·				

TRAVEL & VACATION		Select Frequency		Value	Annual
	Air Travel	Annual	\$	800.00	\$ 800.00
	Lodging	Annual	\$	1,200.00	\$ 1,200.00
	Travel Food/Dining	Annual	\$	1,000.00	\$ 1,000.00
	Travel Entertainment	Annual	\$	1,000.00	\$ 1,000.00
TOTAL: TRAVEL & VACATION					\$ 4,000.00

GIFTS & CHARITY		Select Frequency		Value	Annual	
00	Birthday Gifts	Quarterly	\$	200.00	\$	800.00
11	Holiday Gifts	Annually	\$	300.00	\$	300.00
	Charitable Giving	Annual	\$	500.00	\$	500.00
TOTAL: GIFTS & CHARITY					\$	1,600.00

LOANS & DEBI		Select Frequency		Value	Annual
	Personal Loans	Monthly			\$ -
	Student Loans	Monthly	\$	400.00	\$ 4,800.00
	Credit Card Loans	Monthly	\$	200.00	\$ 2,400.00
	Other Loans & Debt	Annual			\$ -
TOTAL: LOANS & DEBT					\$ 7,200.00

NCOME TAXES & SUMMARY
SAVINGS